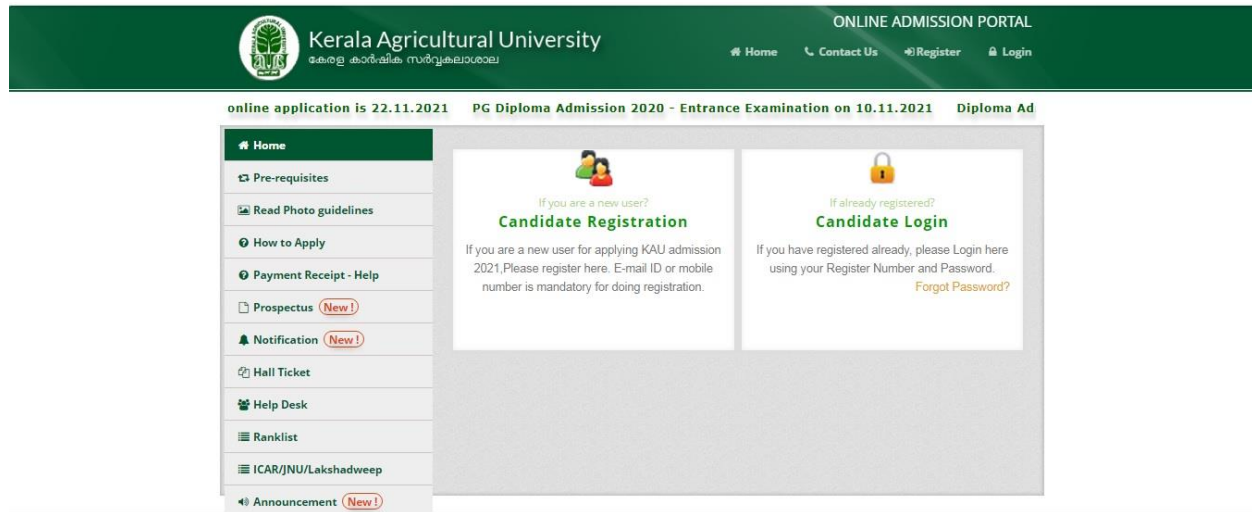


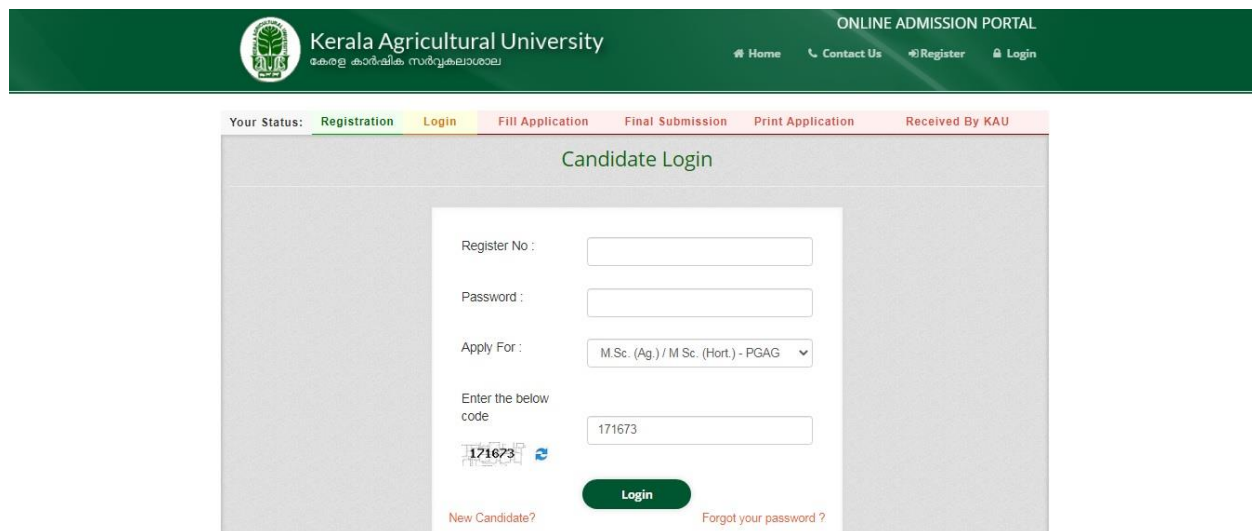
Go to the admission website of Kerala Agricultural University <https://admissions.kau.in>

Then the home page of admission website will be displayed as shown below



The screenshot shows the home page of the Kerala Agricultural University Online Admission Portal. The header is green with the university logo and name in English and Malayalam. Navigation links include Home, Contact Us, Register, and Login. A banner at the top indicates the online application deadline is 22.11.2021 and mentions PG Diploma Admission 2020. A left sidebar contains links to Home, Pre-requisites, Read Photo guidelines, How to Apply, Payment Receipt - Help, Prospectus (New!), Notification (New!), Hall Ticket, Help Desk, Ranklist, ICAR/JNU/Lakshadweep, and Announcement (New!). The main content area features two large boxes: 'Candidate Registration' for new users and 'Candidate Login' for existing users, both with instructions and a 'Forgot Password?' link.

If you are already registered click on **Candidate login** then the candidates login page will be displayed as shown below. In this page candidates have to enter Register number, password, course to which candidate wants to apply and captcha code. After entering the details click on **Login**



The screenshot shows the 'Candidate Login' page. At the top, a status bar indicates the user's current stage: Registration (highlighted in green), Login, Fill Application, Final Submission, Print Application, and Received By KAU. The page title is 'Candidate Login'. The login form includes fields for 'Register No.', 'Password', 'Apply For' (a dropdown menu currently showing 'M.Sc. (Ag.) / M.Sc. (Hort.) - PGAG'), and 'Enter the below code' (a captcha field showing '171673'). A green 'Login' button is at the bottom. Links for 'New Candidate?' and 'Forgot your password?' are also present.

After successful login candidates home page will shwon as below. Click on **Fill Up Application**

The screenshot shows the 'Candidate Home' page of the Kerala Agricultural University Online Admission Portal. The header includes the university logo, name in English and Malayalam, and navigation links: Home, Contact Us, KAU211201, and Logout. A progress bar at the top indicates the user's status: Registration (active), Login, Fill Application, Final Submission, Print Application, and Received By KAU. The main content area displays the user's name 'M.Sc. (Ag.) / M Sc. (Hort.)', a welcome message, and the user ID 'TEST E R ( KAU211201 )'. It also shows the last visit date and IP address. Two columns of buttons are provided: 'Fill-Up Application', 'Print Your Application', 'Online Payment Receipt', and 'Hall Ticket' on the left; 'View Your Application', 'Change Your Password', 'Memo Card', and 'Interview Memo' on the right. Below these buttons, a section titled 'Steps for generating Online Payment Receipt' lists five steps: 1. Click Online Payment Receipt button (after Final Submission) or click on the link inside the application. 2. Click the Checkbox and Click Proceed on the State Bank Collect page. 3. Select Reprint Remittance Form or Payment History from State Bank Collect menu just below SBI logo on the page shown. 4. Select any of the two options Select a date range to view details of previous payments or Enter the INB Reference Number and provide details. 5. View and Print Payment Receipt - Help.

In this page candidates have to fill up Programme details, Personal details, Reservation Category, Contact Details, Education Details, Experience / Sponsorship details, Payment Details, Details of ICAR PG Entrance Examination, Preference and Declaration.

## Programme details

The screenshot shows the 'APPLICATION FOR ADMISSION TO M.Sc. (Ag.) / M Sc. (Hort.) FOR THE YEAR 2021' page. The header is identical to the previous page. The progress bar shows the user's status: Registration, Login, Fill Application (active), Final Submission, Print Application, and Received By KAU. The main content area displays the application number 'PGAG210005'. A note states 'Fields marked with \* are Mandatory.' Below this, the 'Programme Details' section contains two input fields: 'Admission Year:\*' with the value '2021' and 'Programme Applied for:\*' with the value 'M.SC. (AG.) / M SC. (HORT.)'. To the right of these fields is a photo of a plant with pink flowers, and a 'Change Photo' link is located below it.

## Personal details

In this section candidate have to fill up personal details and click on **Save** button

**Personal Details**

1. Name of candidate in full as recorded in SSLC/matriculation Certificate: \*

TEST E R

2. Gender:\*

Male

3. Date of Birth: (Attach Self Attested Copy of Proof)

11/11/1995

Age: 25

4. Place of birth/domicile:\*

THRISSUR

5. Citizenship:\*

Indian

6. Nativity: \* (Attach Certificate of Proof )

Keralite

7. State of Permanent Residence:\*

Kerala

8. Mother Tongue:\*

MALAYALAM

9. Details of Parents/Guardian:\*

(i) Name of Father:\*

NAME

(ii) Name of Mother:\*

NAME

(iii) Name of Guardian:\*

NAME

(iv) Relationship with Guardian:\*

FATHER

10. Religion:\*

Hindu

Caste:\*

OBC

11. Permanent Address:\*

House / Flat / Building (No/Name)\*

HOUSE NAME

Street / Locality / Area\*

STREET

City / Town / Post Office\*

MANNUTHY

District\*

THRISSUR

State\*

KERALA

PIN Code \*

680651

Save

## Reservation Category

Candidates community and reservation details have to fill up in this section and click the **save** button

Reservation Category

12. Details of community and special reservation

Differently Abled ? \*

☒ NO ☐ YES

OBC Candidates of Kerala should select Socially and Educationally Backward Classes in the Category list for claiming reservation

Select Category: \*

General

Select Community: \*

Not Applicable

Economically Weaker Sections (EWS) : \*

☒ NO ☐ YES

Save

## Contact Details

Contact details of the candidate have to be filled up similar to the following document and click on **Save** button

Contact Details

13. Address for Communication: \*

☐ Same as above

House / Flat / Building (No/Name) \*

HOUSE NAME

Street / Locality / Area \*

STREET

City / Town / Post Office \*

MANNUTHY

District \*

THRISSUR

State \*

KERALA

PIN Code : \*

680651

14. Contact Telephone Number:

STD/ISD:  Tele No:

15. Mobile Number: \*

9446424849

16. Telephone Number in India (if applicable):

STD/ISD:  Tele No:

17. Email Address: \*

ajith.cs@kau.in

Save

## Education Details

Candidate is required to fill the details of their academic qualification in the boxes provided for Name of degree, University/Board, Year of Passing, Marks/OGPA, , Remarks if any. Sample data is entered in the below picture for reference purpose. After filling details click **Save** button

**Education Details**

**18. Qualification Details:\***

Graduates in subjects such as Physics, Chemistry, Geology, Biology, Botany, Zoology, Microbiology, Biotechnology and those subjects which are not equivalent to degrees recognized by KAU are ineligible to apply. Applications of such candidates will be rejected. Please ensure you were qualified, as per eligibility given in the prospectus, before applying.

Name of degree \*

University/Board \*

College/Institution \*

Year of Passing \*

Marks/OGPA

Remarks if any

B.SC. (HONS.) AGRICULTURE

KERALA AGRICULTURAL UNIVERSITY

COLLEGE OF AGRICULTURAL, VELLAYANI

2020

Maximum\*

10

Secured \*

8

Save

## Experience / Sponsorship details

- **Whether employed or not?** : Candidate can select “Yes” or “No” from the options if he/she employed and has experience. If employed, following details are to be furnished by the candidate otherwise these fields will not be shown.
  1. Post Held : Enter name of post he/she has held in the current/last employment.
  2. Designation : Enter designation of the candidate’s employment.
  3. Institution : Enter the name of institution on which the candidate is currently/last employed.
  4. Period of service : Enter the period of service in years and months with number of years in box for year and number of months in box for months.
- **Whether sponsored or not?** : Candidate has to specify whether he/she is seeking admission under sponsorship. Candidate can select either “Yes” or “No” from the options. Candidate has to specify the category of sponsorship if he/she selects “Yes”.
- **Publication** : Candidate is presented with four options “Popular Article / Abstract / Poster Paper”, “Full Paper in Symposium / Seminar / Research Note”, “Research Paper in Referred Journals / Book / Book Chapters” and “Nil”. He/She can select any or all of the three options if he/she has successfully completed/published any work on these. Otherwise candidate can select “Nil”. It is a mandatory field.
- **Sports/ Games/ Art** : Candidate can select “Representing the University”, “Representing the State” or “Representing the Nation” if he/she represented University, State or Nation in any of Sports, Games or Arts activities. Otherwise candidate can select “Nil”. It is a mandatory field.
- After filling click **Save** button

Experience / Sponsorship Details

19. Whether employed or not? \*

☐ YES ☒ NO

20. Whether sponsored or not? \*

☐ YES ☒ NO

22. Publication\*

- ☐ Popular Article/Abstract/Poster Paper
- ☐ Full Paper in Symposium/ Seminar/ Research Note
- ☐ Research Paper in Referred Journals/Book/Book Chapters
- ☒ Nil

23. Sports/ Games/ Art : \*

- ☒ Representing the University
- ☐ Representing the State
- ☐ Representing the Nation
- ☐ Nil

Save



## Payment Details

Select the **Online Payment (State Bank Collect)** and then click on **click here for online payment**

**Payment Details**

24. Mode of Payment : \*

☒ Online Payment (State Bank Collect)

+

SC/ST of Kerala candidates should select **M.Sc. / M.Tech. - SC/ST of Kerala** category and others should select **M.Sc. / M.Tech. - General** category after clicking the link below in the banks page for making payment.

[Click here for Online Payment](#)

Please note your Application No : PGAG210005 for making payment.


**Online Payment Details**

DU Reference No:


Payment Date: DAY:  MONT:  YEAR:

Save

After clicking **click here for online payment** the page will redirected to the State Bank Collect home page. Read the terms and conditions and accept the terms and conditions by clicking the check box and click on **proceed**.

 State Bank Collect

Products & Services Know More हिंदी

**STATE BANK COLLECT**  
A MULTI-MODAL PAYMENT PORTAL

DISCLAIMER CLAUSE

Terms Used

- Corporate Customer: Firm/Company/Institution (F/C/I) collecting payment from their beneficiaries.
- User: The beneficiary making a payment to F/C/I for the services/goods availed.
- Bank shall not be responsible, in any way, for the quality or merchantability of any product/merchandise or any of the services related thereto, whatsoever, offered to the User by the Corporate Customer. Any disputes regarding the same or delivery of the Service or otherwise will be settled between Corporate Customer and the User and Bank shall not be a party to any such dispute. Any request for refund by the User on any grounds whatsoever should be taken up directly with the Corporate Customer and the Bank will not be concerned with such a request.
- Bank takes no responsibility in respect of the services provided and User shall not be entitled to make any claim against the Bank for deficiency in the services provided by the Corporate Customer.
- The User shall not publish, display, upload or transmit any information prohibited under Rule 3(2) of the Information Technology (Intermediaries guidelines) Rules, 2011.
- In case of non-compliance of the terms and conditions of usage by the User, the Bank has the right to immediately terminate the access or usage rights of the User to the computer resource of the Bank and remove the non-compliant information.

☐ I have read and accepted the terms and conditions stated above.  
(Click Check Box to proceed for payment.)

Proceed

© State Bank of India Privacy Statement Disclosure Terms of Use



After clicking **proceed** the following page will shown. In this page for PG fee payment SC/ST of Kerala candidates should select M.Sc. / M.Tech. - SC/ST of Kerala category and others should select M.Sc. / M.Tech. - General category. Similarly in Ph.D fee payment SC/ST of Kerala candidates should select Ph.D - SC/ST of Kerala category and others should select Ph.D - General category

**SBI** State Bank Collect

State Bank Collect ▾ State Bank Mops

State Bank Collect / State Bank Collect

State Bank Collect

18-Nov-2021 [04:57 PM IST]

THE COMP  
KERALA AGRICULTURAL UNIVERSITY

Provide details of payment

Select Payment Category \*

-- Select Category --

- Convocation Fee - UG and Diploma - With Accompany
- Diploma in Agri. Sci./Organic Agri-Gen
- Diploma in Agri. Sci./Organic Agri-SC/ST of Kerala
- ICAR PG/Ph.D Admission Fee - Kerala Candidates
- ICAR PG/Ph.D Admission Fee - Non-Kerala Candidates
- KAU PG/Ph.D Admission Fee - Kerala Candidates
- KAU PG/Ph.D Admission Fee - Non-Kerala Candidates
- KAU PG/Ph.D Admission Fee - SC/ST of Kerala
- M.Sc. / M.Tech. - General**
- M.Sc. / M.Tech. - SC/ST of Kerala**
- MBA (Agribusiness Management)-Gen
- MBA (Agribusiness Management)-SC/ST of Kerala
- PG Diploma - General
- PG Diploma - SC/ST of Kerala
- Ph.D. - General**
- Ph.D. - SC/ST of Kerala**


▪ Mandatory fields are marked with an asterisk (\*)

▪ The payment structure document if available will contain detailed instructions about the online payment process.

▪ Date specified(if any) should be in the format of 'ddmmyyy'. Eg., 02082008

© State Bank of India Privacy Statement Disclosure Terms of Use


The payment page similar to following will shown after selecting the respective fee payment method

State Bank Collect

State Bank Collect ▾ State Bank Mops

State Bank Collect / State Bank Collect Exit

State Bank Collect 18-Nov-2021 [04:14 PM IST]



THE COMPTROLLER KAU  
KERALA AGRICULTURAL UNIVERSITY, THRISSUR-680056

Provide details of payment

Select Payment Category \*

ICAR PG/Ph.D Admission Fe ▾

Name of Candidate \*

Name

Date of Birth of Candidate \*

11/11/1995

Candidate Mobile No \*

9876543210

Candidate e-mail \*

name@gmail.com

Admission Fee \*

800

Fixed:Rs.800

Tuition Fee \*

380

Fixed:Rs.380

Remarks

Please enter your Name, Date of Birth (For Personal Banking) / Incorporation (For Corporate Banking) & Mobile Number. This is required to reprint your e-receipt / remittance(PAP) form, if the need arises.

Name \*

Name

Date Of Birth / Incorporation \*

11/11/1995

Mobile Number \*

9876543210

Email Id

name@gmail.com

Enter the text as shown in the image \*

77BBC

77BBC

SubmitResetBack

Mandatory fields are marked with an asterisk (\*)

The payment structure document if available will contain detailed instructions about the online payment process.

Date specified(if any) should be in the format of 'ddmmyyy'. Eg., 02082008

For Amount fields, only numbers are allowed and for free text fields (mandatory), following special characters are allowed: . / @ - \_ &

© State Bank of India Privacy Statement | Disclosure | Terms of Use

## Details of ICAR PG Entrance Examination

After making payment and entering details of payment made in the above section, candidate have to enter the details of ICAR PG Entrance examination (Registration/Application No., Major Subject, Result published or not, Secured score/Mark)

**ICAR AIEEA (PG)**

**25. Details of ICAR Entrance Examination**

Registration / Application No. \*

Major Subject\*

Agronomy

Result Published ? \*

☐ NO ☒ YES

Secured Score / Mark \*

Save

## Preference

candidate is required to provide his/her preference.

**Preference**

**26. Give the order of preference of disciplines**

First Option

Agronomy

**27. Give the order of preference of colleges \***

	First Option	Second Option	Third Option
For Agronomy	College of Agriculture, Vellay	College of Agriculture, Vellar	College of Agriculture, Padar

Please select None if you have no choice othan first option in disciplines and colleges

Save

## Declaration

Candidate is requested to read the statements below the box “I Agree”. Tick the box near “I Agree” if the candidate agrees with the statements given. Click on Final Submission button for submission of the application after putting tick on “I Agree”. A confirmation email will be sent to candidate’s registered email about the programme he/she has applied.

**Declaration**

28. ☒ I Agree: \*

1. I hereby declare that, I have fully read the conditions for admission to the Course as contained in the Prospectus and agree to abide by these.
2. I here by solemnly and sincerely affirm that the statements made and information furnished in my application form and also in the enclosures there to submitted by me are true. Should it however be found that any information furnished therein is untrue in material particular, I realise that I am liable for criminal prosecution and also agree to forgo my seat.

Final Submission

After final submission candidate's home page will be shown with Print Your Application, Online Payment Receipt and Upload Documents buttons enabled.

M.Sc. (Ag.) / M.Sc. (Hort.)

**Status : Hardcopy Received at KAU & Verification Pending**

Welcome,

**TEST E R ( KAU210005 )**

Last visit on 2021-05-11 15:00:11 IP: 192.168.30.2

Application Submitted

**Print Your Application**

**Online Payment Receipt**

Hall Ticket

**Upload Documents**

**View Your Application**

**Change Your Password**

Memo Card

Interview Memo

Click the button and Scroll down to see the upload section

Steps for generating Online Payment Receipt.

1. Click Online Payment Receipt button (after Final Submission) or click on the link inside the application.
2. Click the Checkbox and Click Proceed on the State Bank Collect page.
3. Select Reprint Remittance Form or Payment History from State Bank Collect menu just below SBI logo on the page shown.
4. Select any of the two options Select a date range to view details of previous payments or Enter the INB Reference Number and provide details.
5. View and Print Payment Receipt - Help

Document Name	File Name	File Type	Action
Online Payment Receipt	fee_doc.pdf	PDF	<b>DELETE</b>
Community Certificate	academic corrected Designatytions.pdf	PDF	<b>DELETE</b>
Medical Certificate (For Physically Challenged candidates)	BIOT_2013_S2_Grade.pdf	PDF	<b>DELETE</b>
Degree Mark List / Transcript	BIOT_2013_S2_Tab.pdf	PDF	<b>DELETE</b>
Degree Certificate / Provisional Degree Certificate	BIOT_2012_S4_Grade.pdf	PDF	<b>DELETE</b>
ICAR Score Card	BIOT_2013_S2_Grade.pdf	PDF	<b>DELETE</b>
Certificate in proof of Experience (if any, otherwise leave it blank.)	BIOT_2012_S4_Grade.pdf	PDF	<b>DELETE</b>
Certificate in Arts/Sports/Games to claim Weightage	BIOT_2011_S6_Grade.pdf	PDF	<b>DELETE</b>
Certificate in proof of Publication to claim Weightage	BIOT_2010_S8_Grade.pdf	PDF	<b>DELETE</b>
Published Papers	CCA_2010_S1_S7_CLIM_2106.pdf	PDF	<b>DELETE</b>
No Objection Certificate	<input type="button" value="Choose File"/> NO FILE CHOSEN		<b>UPLOAD</b>

File size should be less than 500KB

Candidate can upload only documents relevant to him/her and it is not necessary to upload all the documents. After uploading the documents candidate can logout from the application portal and wait for verification process by University after the last date for online submission of application is over. In addition candidates have to visit Kerala Agricultural University websites regularly for admission updates.